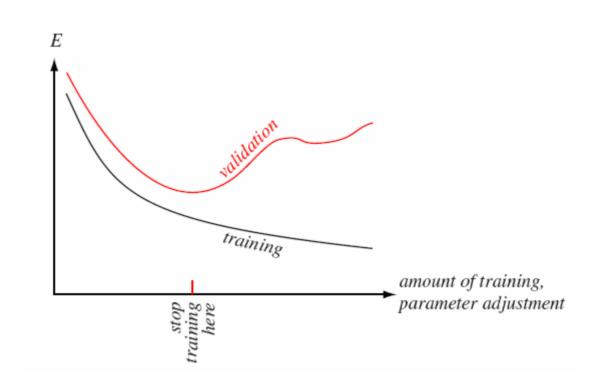
Estimating Misclassification Probability

Estimating and Comparing Classifiers



Cross Validation: Divide training set into m disjoint sets of equal size Classifier is trained m times

Estimated performance is mean on m errors

Confidence Intervals

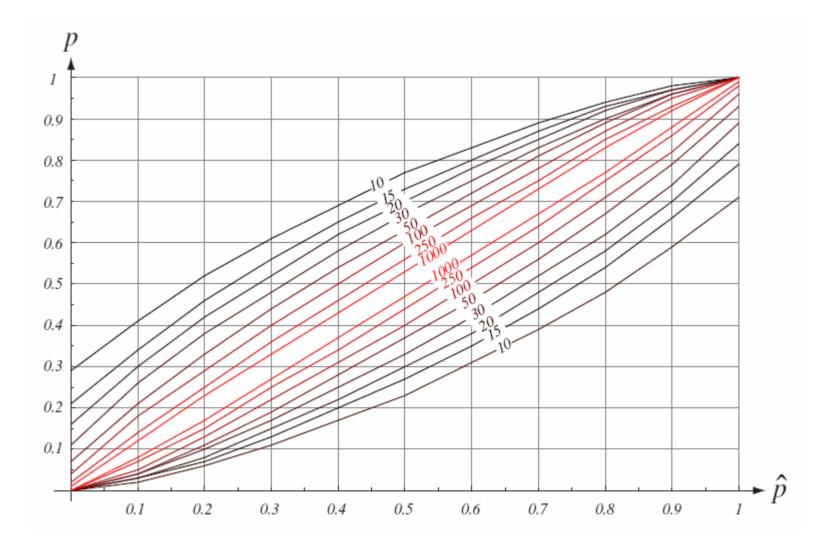
- If true but unknown error rate of classifier is p
- *k* of the *n* independent randomly drawn samples are misclassified then *k* has the binomial distribution

$$P(k) = \binom{n}{k} p^k (1-p)^{n-k}$$

Maximum likelihood estimate for p is

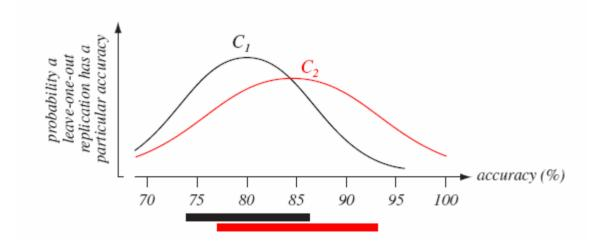
$$\stackrel{\wedge}{p} = \frac{k}{n}$$

95% Confidence Intervals



Comparison of Classifier Accuracy

- Jackknife estimates of classification accuracy are 80% and 85%
- Full widths (2*std dev) are 12% and 15%
- Standard Hypothesis Testing can show that it is not statistically significant



Problem Average Error Rate: Estimation of parameters in small sample size cases

