Unsupervised Learning and Clustering

Why consider unlabeled samples?

- 1. Collecting and labeling large set of samples is costly Getting recorded speech is free, labeling is time consuming
- 2. Classifier could be designed on small set of labeled samples and tuned on a large unlabeled set
- 3. Train on large unlabeled set and use supervision on groupings found
- 4. Characteristics of patterns may change with time
- 5. Unsupervised methods can be used to find useful features
- 6. Exploratory data analysis may discover presence of significant subclasses affecting design

Mixture Densities and Identifiability

- Samples come from *c* classes
- Priors are known $P(\omega_i)$
- Forms of the class-conditional are known
- Values for their parameters are unknown
- Probability density function of samples is:

$$p(\mathbf{x}, \boldsymbol{\theta}) = \sum_{j=1}^{c} p(\mathbf{x} | \boldsymbol{\omega}_{j}, \boldsymbol{\theta}_{j}) P(\boldsymbol{\omega}_{j})$$

Gradient Ascent for Mixtures

- Mixture density: $p(\mathbf{x}, \theta) = \sum_{j=1}^{c} p(\mathbf{x} | \omega_j, \theta_j) P(\omega_j)$
- Likelihood of observed samples: $p(D|\theta) = \prod_{k=1}^{n} p(x_k | \theta)$

• Log-likelihood:
$$l = \sum_{k=1}^{n} \ln p(x_k | \theta)$$

• Gradient w.r.t. θ_i :

$$\nabla_{\theta_i} l = \sum_{k=1}^n \frac{1}{p(x_k \mid \theta)} \nabla_{\theta_i} \left[\sum_{j=1}^c p(x_k \mid \omega_j, \theta_j) P(\omega_j) \right]$$

• MLE must satisfy:

$$\sum_{k=1}^{n} P(\omega_i \mid x_k, \hat{\theta}) \nabla_{\theta_i} \ln p(x_k \mid \omega_i, \hat{\theta}_i) = 0$$

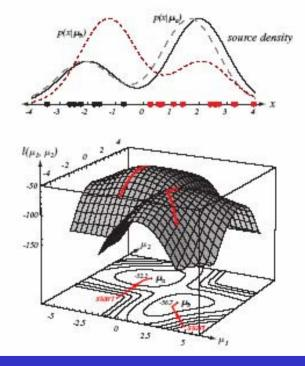
Gaussian Mixture

Unknown mean vectors, yields

$$\hat{\mu}_i = \frac{\sum_{k=1}^n P(\omega_i \mid x_k, \hat{\mu}) x_k}{\sum_{k=1}^n P(\omega_i \mid x_k, \hat{\mu})} \text{ where } \hat{\mu} = (\hat{\mu}_1, ..., \hat{\mu}_c)^t$$

 Leading to an iterative scheme for improving estimates

$$\hat{\mu}_{i}(j+1) = \frac{\sum_{k=1}^{n} P(\omega_{i} \mid x_{k}, \hat{\mu}(j)) x_{k}}{\sum_{k=1}^{n} P(\omega_{i} \mid x_{k}, \hat{\mu}(j))}$$

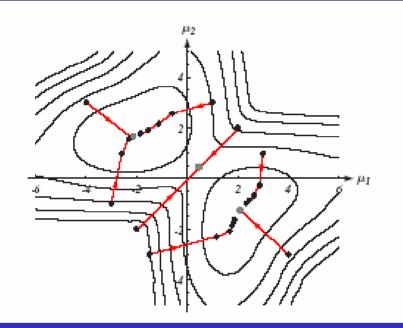


k-means clustering

 Gaussian case with all parameters unknown leads to a formulation:

<u>begin</u> initialize *n*, *c*, $\mu_1, \mu_2, ..., \mu_c$ – <u>do</u> classify *n* samples according to nearest μ_i – recompute μ_i <u>until</u> no change in μ_i end

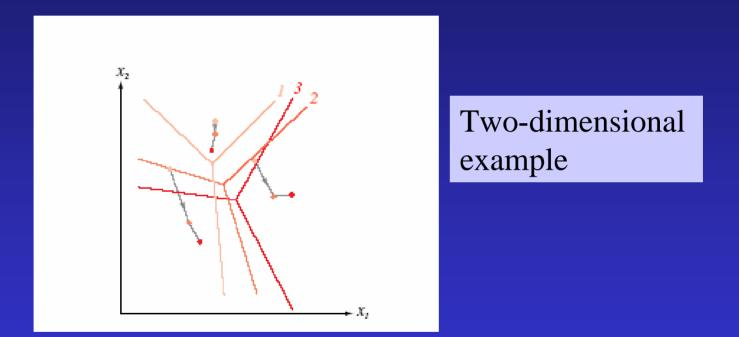
k-means clustering with one feature



One-dimensional example

Six starting points lead local maxima whereas two for both of which $\mu_1(0) = \mu_2(0)$ lead to a saddle point

k-means clustering with two features




There are three means and there are three steps in the iteration. Voronoi tesselations based on means are shown Data Description and Clustering

Data Description

- Learning the structure of multidimensional patterns from a set of unlabelled samples
- Form clouds of points in d-dimensional space
- If data were from a single normal distribution, mean and covariance metric would suffice as a description

Data sets having identical statistics upto second order, i.e., same μ and Σ



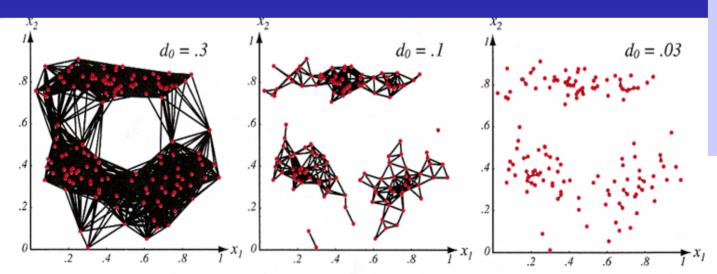
Mixture of *c* normal distributions approach

- Estimating parameters is non-trivial
- Assumption of particular parametric forms
 can lead to poor or meaningless results
- Alternatively use nonparametric approach:
 peaks or modes can indicate clusters
- If goal is to find sub-classes use clustering procedures

Similarity Measures

Two Issues

- 1. How to measure similarity between samples?
- 2. How to evaluate partitioning?
- If distance is a good measure of dissimilarity distance between samples in same cluster must be smaller than distance between samples in different clusters
- Two samples belong to the same cluster if distance between them is less than a threshold d_0



Distance threshold affects number and size of clusters

Similarity Measures for Clustering

Minkowski Metric

$$d(\mathbf{x},\mathbf{x}') = \left(\sum_{k=1}^{d} |\mathbf{x}_{k} - \mathbf{x}_{k}'|^{q} \right)^{1/d}$$

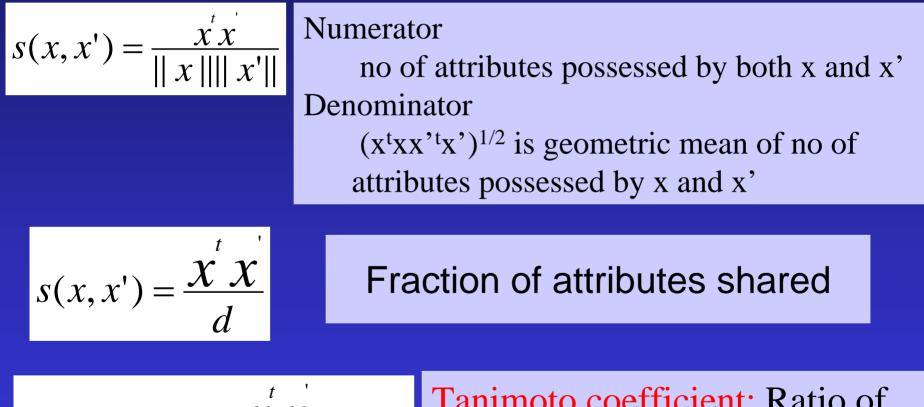
q = 2 is Euclidean,q =1 is Manhattan or city block metric

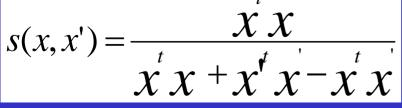
- Metric based on data itself:
 - Mahanalobis distance
- Angle between vectors as similarity

$$s(x, x') = \frac{x x'}{||x||||x'||}$$

Cosine of angle between vectors is invariant to rotation and dilation but not translation and general linear transformations

Binary Feature Similarity Measures





Tanimoto coefficient: Ratio of $s(x,x') = \frac{XX}{x^{t} x + x^{t} x - x^{t} x}$ number of shared attributes to number possessed by x or x' number possessed by x or x'

Issues in Choice of Similarity Function

- Tanimoto coefficient used in Information Retrieval and Taxonomy
- Fundamental issues in Measurement Theory
- Combining features is tricky: inches versus meters
- Nominal, ordinal, interval and ratio scales

Criterion Functions for Clustering

Sum of squared errors criterion Mean of samples in D_i $m_i = \frac{1}{2} \sum_{x \in D_i} x$

$$J_{e} = \sum_{i=1}^{c} \sum_{x \in D_{i}} ||x - m_{i}||^{2}$$

Criterion is not best when two clusters are of unequal size Suitable when they are compact clouds

$$J_e = large$$

Related Minimum Variance Criteria

$$J_{e} = \frac{1}{2} \sum_{i=1}^{c} n_{i} \overline{s}_{i}$$

where $\overline{s}_{i} = \frac{1}{n_{i}^{2}} \sum_{x \in D_{i}} \sum_{x' \in D_{i}} ||x - x'||^{2}$

Can be replaced by other similarity function s(x,x')

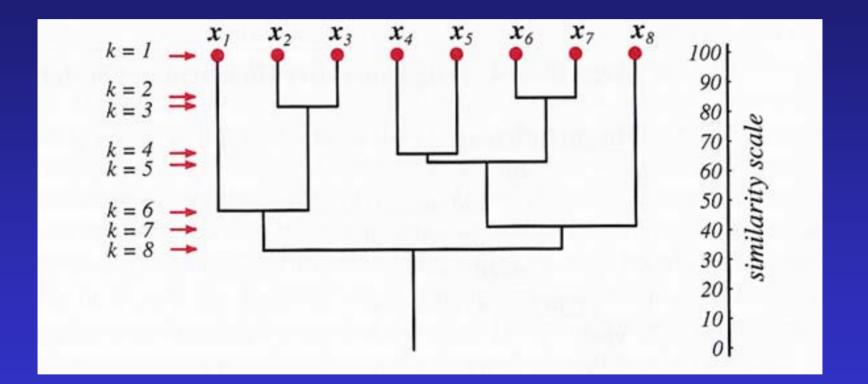
Optimal partition extremizes the criterion function

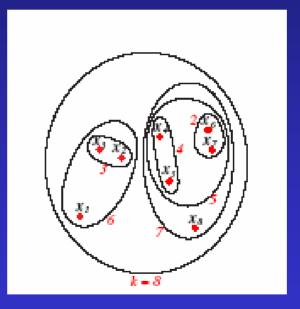
Scatter Criteria

- Derived from Scatter Matrices
- Trace criterion
- Determinant Criterion
- Invariant Criteria

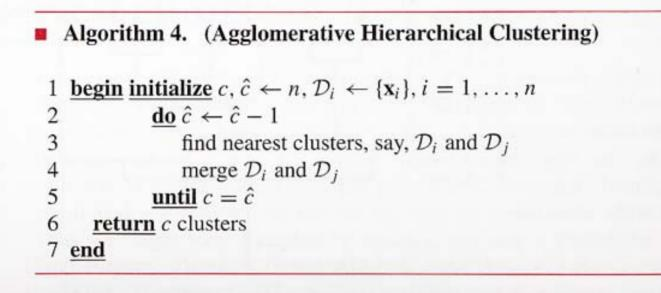
Hierarchical Clustering

Dendrogram

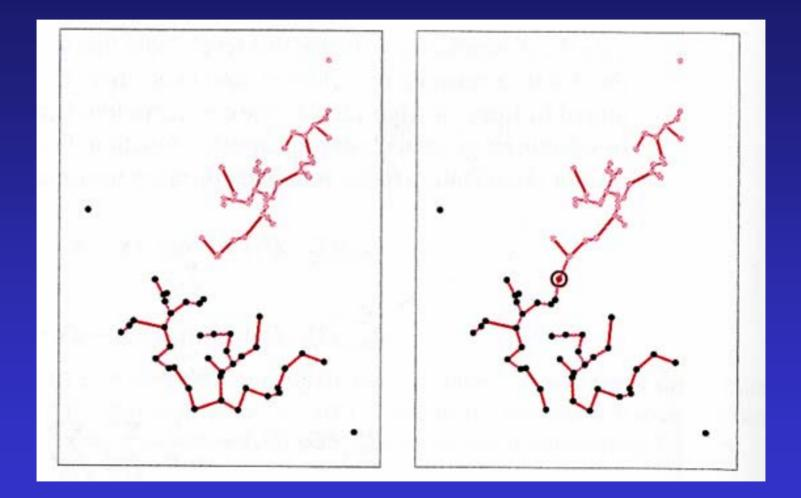




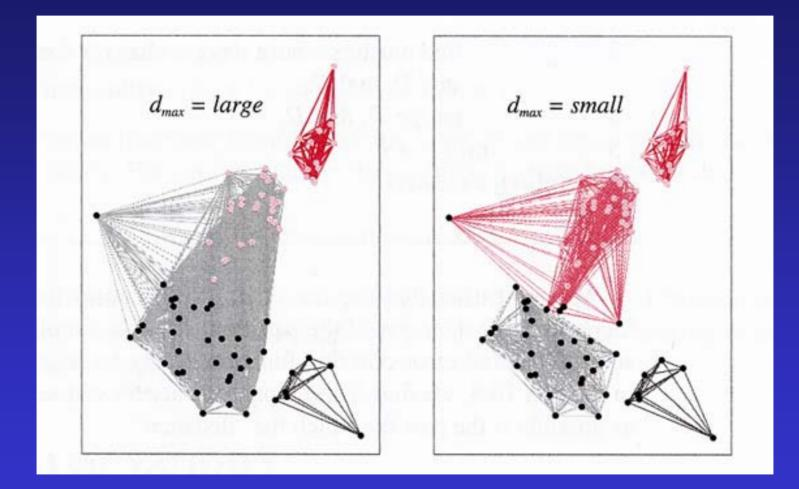
Agglomerative Algorithm



Nearest Neighbor Algorithm



Farthest Neighbor Algorithm



How to determine nearest clusters

$$d_{min}(\mathcal{D}_i, \mathcal{D}_j) = \min_{\substack{\mathbf{x} \in \mathcal{D}_i \\ \mathbf{x}' \in \mathcal{D}_j}} \|\mathbf{x} - \mathbf{x}'\|$$
$$d_{max}(\mathcal{D}_i, \mathcal{D}_j) = \max_{\substack{\mathbf{x} \in \mathcal{D}_i \\ \mathbf{x}' \in \mathcal{D}_j}} \|\mathbf{x} - \mathbf{x}'\|$$
$$d_{avg}(\mathcal{D}_i, \mathcal{D}_j) = \frac{1}{n_i n_j} \sum_{\mathbf{x} \in \mathcal{D}_i} \sum_{\mathbf{x}' \in \mathcal{D}_j} \|\mathbf{x} - \mathbf{x}'\|$$
$$d_{mean}(\mathcal{D}_i, \mathcal{D}_j) = \|\mathbf{m}_i - \mathbf{m}_j\|.$$